

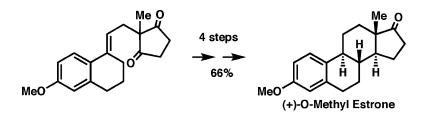
Communication

Conversion of Torgov's Synthesis of Estrone into a Highly Enantioselective and Efficient Process

Yeung, Rong-Jie Chein, and E. J. Corey

J. Am. Chem. Soc., 2007, 129 (34), 10346-10347• DOI: 10.1021/ja0742434 • Publication Date (Web): 02 August 2007

Downloaded from http://pubs.acs.org on February 15, 2009



More About This Article

Additional resources and features associated with this article are available within the HTML version:

- Supporting Information
- Links to the 6 articles that cite this article, as of the time of this article download
- Access to high resolution figures
- Links to articles and content related to this article
- Copyright permission to reproduce figures and/or text from this article

View the Full Text HTML





Published on Web 08/02/2007

Conversion of Torgov's Synthesis of Estrone into a Highly Enantioselective and Efficient Process

Ying-Yeung Yeung, Rong-Jie Chein, and E. J. Corey*

Department of Chemistry and Chemical Biology, Harvard University, Cambridge, Massachusetts 02138

Received June 11, 2007; E-mail: corey@chemistry.harvard.edu

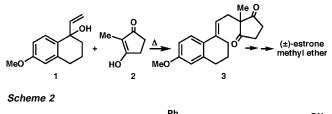
In 1963 Torgov and Ananchenko disclosed a remarkably short synthesis of (\pm) -estrone which was based on the high-yielding thermal coupling of the readily available components **1** and **2** to form **3** (Scheme 1).^{1,2}

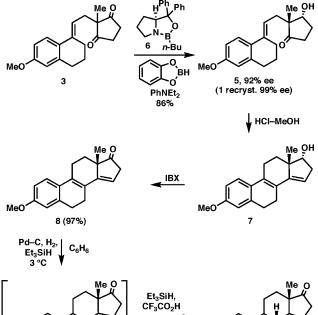
Although this route provides facile access to racemic estrone, its modification to a simple enantioselective version has been problematic.³ We describe herein an effective solution to this classic unsolved problem, the key to which was the development of a new method for the enantioselective and diastereoselective reduction of the achiral Torgov diketone **3**. In addition to this route, we have recently developed a different short and highly enantioselective synthesis of estrone from 3-methoxy-8-vinyl-5,6-dihydronaphthalene (**4**), using a catalytic enantioselective Diels—Alder reaction as the key step.⁴

The pathway of synthesis of the natural form of estrone methyl ether from the Torgov diketone 3 is summarized in Scheme 2. The initial chirogenic step, the reduction $3 \rightarrow 5$, could not be effected enantioselectively using oxazaborolidine catalysis with various boranes as reductants under any of the standard conditions.⁵ Typically, the reductions were very slow and the enantiomer of 5 was obtained with an enantiomeric purity of only ca. 20-50%. However, it was possible to modify the process in such a way as to accelerate the reaction, create a new pathway, and control absolute stereochemistry. The reduction was best carried out by the slow addition of 1.8 equiv of catecholborane to a cold (-50 °C) toluene solution of diketone 3, 0.2 equiv of catalyst 6, and 0.4 equiv of N,N-diethylaniline. After a reaction time of 3 h at -50 °C the reaction mixture was quenched in the CH₃OH and the product 5 was isolated by extraction and flash chromatography on silica in a yield of 86% and enantiomeric purity of 92%. A single crystallization from ethyl acetate-hexane afforded 5 of 99% ee, mp 99-101 °C; the structure of 5 was confirmed by X-ray analysis. Treatment of 5 with methanolic HCl at 65 °C for 2 h generated the tetracycle 7 which was oxidized without purification by 1-hydroxy-1,2-benziodoxol-3(1H)-one 1-oxide (IBX) in DMSO at 23 °C for 4 h to give the pure dienone 8, mp 138-140 °C, in 97% yield overall from 5. Exposure of dienone 8 to 20 equiv of Et₃SiH, H₂ (1 atm) and Pd-C in C₆H₆ at 3 °C generated enone 9 which, after filtration, was directly treated with CF₃CO₂H and Bu₄NI to give pure estrone methyl ether, mp 163–165 °C, $[\alpha]^{25}_{D}$ +155 (c 1.0, CHCl₃), in 88% overall yield from 8. The conversion of the achiral Torgov intermediate 3 into the natural chiral form of estrone is remarkably efficient and expeditious.

The key enantioselective reduction $3 \rightarrow 5$ clearly proceeds by a different pathway from the standard CBS reduction⁵ since it follows the opposite stereocourse and since the known variants of the CBS reduction are not useful with 3, as mentioned above. We believe that the reversal caused by PhNEt₂ can be explained by the pre-transition-state assembly 10 in which the hydride donor is the catecholborane—PhNEt₂ complex and the ketone is activated by coordination to the complex of 6 with catecholborane. The success

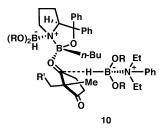
Scheme 1





9 9 Bu₄N⁺ Γ 3 °C MeO estrone methyl ether 88% from 8; 66% from 3

of this new reduction process is due to a number of factors, including that (1) significant amounts of the catecholborane— PhNEt₂ complex exist in the reaction mixture, (2) there is also free catecholborane available for activation of the oxazaborolidine by coordination to the nitrogen of 6, (3) the pre-transition state assembly 10 is of lower energy than the various alternative geometries. In the assembly 10 boron is complexed with the



10.1021/ja0742434 CCC: \$37.00 © 2007 American Chemical Society

Table 1. Enantioselective Three Component Reduction of Cyclic 1,3-Diketones

	Me O	$\frac{\overset{H}{}_{}{}_{}{}_{}{}$	(1.8 eq)		
entry	substrate	temp (°C)	time (h)	yield (%)	ee (%)
1		-60	5	73ª	94
2		-60	4	72	94
3	Me Me	-60	4	69	92
4		0	25	65 ^{b,c}	76
5	Me Me	0	20	91°	93

^a Based on 90% conversion. ^b The B-H oxazaborolidine was used as catalyst rather than the B-n-Bu reagent 6. ^c Based on 85% conversion.

sterically less screened lone electron pair of the carbonyl oxygen, steric repulsion is minimized, and the nucleophilic hydride is attached to the carbonyl carbon at the sterically more accessible face.

Our new reduction method is more broadly applicable to the enantioselective reduction of achiral 1,3-diketones, which previously had only been realized by the use of enzymic processes such as fermenting yeast reduction.6 Five examples of the enantioselective reduction of cyclic 1,3-diketones are summarized in Table 1. Excellent enantioselectivities were observed with 5, 6, and 8-membered substrates, and yields of chiral β -hydroxyketone generally were good (entries 1-3 and 5).⁷ The principal byproduct in each case was the 1,3-diol produced by further reduction of the initially formed β -hydroxyketone. The reduction of 2,2-dimethylcycloheptan-1,3-dione (entry 4) was both slower and less enantioselective than that of the other substrates in Table 1. The absolute configurations of the products of entries 2^8 and 3^9 were determined by comparison of optical rotation of each product with the value reported previously. The absolute configurations for the products of entries 1, 4, and 5 were assigned by analogy with the three examples reported $(3 \rightarrow 5 \text{ and Table 1}, \text{ entries 2 and 3})$ and from the application of mechanistic model implicit in the pre-transitionstate assembly 10.

The new methodology for the enantioselective reduction of cyclic achiral 1,3-diketones provides an alternative to the use of fermenting yeast reduction which suffers from a number of drawbacks, including the need to use large reaction volumes, troublesome foaming and copious evolution of CO_2 and, finally, difficulties in extracting water-soluble products.

We are currently exploring other applications of the new threecomponent process. Acknowledgment. R.-J. Chein is the recipient of a Taiwan Merit Scholarship.

Supporting Information Available: Experimental procedures and characterization data for all compounds; X-ray crystal structure of **5**. This material is available free of charge via the Internet at http:// pubs.acs.org.

References

- Ananchenko, S. N.; Torgov, I. V. *Tetrahedron Lett.* **1963**, *4*, 1553–1558.
 See, also: Ananchenko, S. N.; Limanov, V. Y.; Leonov, V. N.; Rzheznikov, V. N.; Torgov, I. V. *Tetrahedron* **1962**, *18*, 1355–1367.
- (3) For total syntheses of estrogens see: (a) Zeelen, F. J. Nat. Prod. Rep. 1994, 11, 607–612. (b) Groen, M. B.; Zeelen, F. J. Nat. Prod. Rep. 1994, 11, 607–612. (b) Groen, M. B.; Zeelen, F. J. Recl. Trav. Chim. Pays-Bas 1986, 105, 465–487. For recent examples, see: (c) Rigby, J. H.; Warshakoon, N. C.; Payen, A. J. J. Am. Chem. Soc. 1999, 121, 8237–8245. (d) Tietze, L. F.; Nobel, T.; Spescha, M. J. Am. Chem. Soc. 1998, 120, 8971–8977. (e) Tanaka, K.; Nakashima, H.; Taniguchi, T.; Ogasawara, K. Org. Lett. 2000, 2, 1915–1917. (f) Hanada, K.; Miyazawa, N.; Ogasawara, K. Chem. Pharm. Bull. 2003, 51, 104–106. (g) Tsogoeva, S. B.; Durner, G.; Bolte, M.; Gobel, M. W. Eur. J. Org. Chem. 2003, 1661–1664. (h) Enev, V. S.; Mohr, J.; Harre, M.; Nickisch, K. Tetrahedron: Asymmetry 1998, 9, 2693–2699. (i) Soorukram, D.; Knochel, P. Org. Lett. 2007, 9, 1021–1023.
- (4) Hu, Q.-Y.; Rege, P. D.; Corey, E. J. J. Am. Chem. Soc. 2004, 126, 5984– 5986.
- (5) Corey, E. J.; Helal, C. J. Angew. Chem., Int. Ed. 1998, 37, 1986-2012.
- (6) See: Jones, J. B. Tetrahedron 1986, 42, 3351-3403.
- (7) Enantioselectivities for the reduction products of Table 1 were determined by ¹H NMR analysis of the Mosher MTPA esters except for entry 1 which was analyzed by HPLC using a Chiral Technologies OD column. Full details appear in the Supporting Information.
- (8) Lee, S.-F.; Barth, G.; Djerassi, C. J. Am. Chem. Soc. 1981, 103, 295– 301.
- (9) Ema, T.; Yagasaki, H.; Okita, N.; Takeda, M.; Sakai, T. *Tetrahedron* 2006, 62, 6143–6149.

JA0742434